KEDIA ADVISORY

DAILY BULLION REPORT

12 Nov 2024

- BULLDEX
- GOLD
- SILVER



Kedia Stocks & Commodities Research Pvt. Ltd.



Research Advisory | White Labelling | Digital Marketing

DAILY BULLION UPDATE

KEDIA ADVISORY

12 Nov 2024

T.O

ET IL

BULLDEX SNAPSHOT

Ras

Commodity	Expiry	Open	High	Low	Close	% Change
MCXBULLDEX	26-Nov-24	19035.00	19048.00	18705.00	18721.00	-2.26
MCXBULLDEX	24-Dec-24	0.00	0.00	0.00	18812.00	-2.49

BULLION SNAPSHOT

Commodity	Expiry	Open	High	Low	Close	% Change
GOLD	5-Dec-24	76968.00	76968.00	75309.00	75351.00	-2.49
GOLD	5-Feb-25	77441.00	77573.00	76010.00	76041.00	-2.39
GOLDMINI	5-Dec-24	77019.00	77019.00	75348.00	75382.00	-2.42
GOLDMINI	3-Jan-25	76979.00	77300.00	75777.00	75813.00	-2.34
SILVER	5-Dec-24	91003.00	91640.00	88910.00	89182.00	-2.29
SILVER	5-Mar-25	93284.00	94000.00	91253.00	91528.00	-2.27
SILVERMINI	29-Nov-24	90937.00	91476.00	88826.00	89097.00	2.92
SILVERMINI	28-Feb-25	93501.00	94122.00	91449.00	91675.00	20.10

OPEN INTEREST SNAPSHOT

Commodity	Expiry	% Change	% Oi Change	Oi Status
MCXBULLDEX	26-Nov-24	-2.26	17.89	Fresh Selling
MCXBULLDEX	24-Dec-24	-2.49	0.00	Long Liquidation
GOLD	5-Dec-24	-2.49	6.67	Fresh Selling
GOLD	5-Feb-25	-2.39	5.26	Fresh Selling
GOLDMINI	5-Dec-24	-2.42	21.95	Fresh Selling
GOLDMINI	3-Jan-25	-2.34	21.99	Fresh Selling
SILVER	5-Dec-24	-2.29	4.31	Fresh Selling
SILVER	5-Mar-25	-2.27	23.96	Fresh Selling
SILVERMINI	29-Nov-24	-2.25	2.92	Fresh Selling
SILVERMINI	28-Feb-25	-2.29	20.10	Fresh Selling

INTERNATIONAL BULLION SNAPSHOT

Commodity	Open	High	Low	Close	% Change
Gold \$	2685.65	2686.13	2610.76	2624.07	-2.27
Silver \$	31.33	31.60	30.41	30.68	-1.92

RATIOS

Ratio	Price	Ratio	Price	Ratio	Price
Gold / Silver Ratio	84.49	Silver / Crudeoil Ratio	15.48	Gold / Copper Ratio	91.75
Gold / Crudeoil Ratio	13.08	Silver / Copper Ratio	108.59	Crudeoil / Copper Ratio	7.02

Disclaimer: http://bit.ly/2ziDavw









Important levels for Importers/Exporters

KEDIA ADVISORY

12 Nov 2024

1.0

Important levels for Jewellery/Bullion Dealers

Raz

W.	Booking Price for Sellers	Booking Price for Buyers		Booking Price for Sellers	Booking Price for Buyers
MCX GOLD	75661.00	75041.00	MCX SILVER	89902.00	88462.00
	75871.00	74831.00		90662.00	87702.00

	Booking Price for Sellers	Booking Price for Buyers
RUPEE	84.58	84.22
KUPEE	84.80	84.00

M.	Booking Price for Sellers	Booking Price for Buyers		Booking Price for Sellers	Booking Price for Buyers
COMEX	2637.50	2612.20	COMEX	31.10	30.28
GOLD	2650.40	2599.30	SILVER	31.41	29.97

Click here for download Kedia Advisory Special Research Reports



Disclaimer: http://bit.ly/2ziDavw









Page No. 3



FINE

Technical Snapshot



SELL GOLD DEC @ 75500 SL 75700 TGT 75200-75000. MCX

Observations

Gold trading range for the day is 74215-77535.

Gold dropped as investors worried about possible U.S. tariffs that would hurt the euro area's economy.

Fed's Kashkari says deportations could disrupt labor for business

Politics remained under the spotlight after German Chancellor Olaf Scholz paved the way for snap elections.

Gold demand in India faltered as price volatility prompted buyers to delay purchases after strong festival sales.



GOLD FEB-DEC	690.00
GOLDMINI JAN-DEC	431.00

Commodity	Expiry	Close	R2	R1	РР	S 1	S2
GOLD	5-Dec-24	75351.00	77535.00	76440.00	75875.00	74780.00	74215.00
GOLD	5-Feb-25	76041.00	78105.00	77070.00	76540.00	75505.00	74975.00
GOLDMINI	5-Dec-24	75382.00	77585.00	76480.00	75915.00	74810.00	74245.00
GOLDMINI	3-Jan-25	75813.00	77820.00	76815.00	76295.00	75290.00	74770.00
Gold \$		2624.07	2715.37	2669.24	2640.00	2593.87	2564.63

Trading Levels

Disclaimer: http://bit.ly/2ziDavw





OI & Volume

SILVER

KEDIA ADVISORY

Technical Snapshot



SELL SILVER DEC @ 89500 SL 90200 TGT 88600-88000. MCX

Observations

Silver trading range for the day is 87180-92640.

Silver dropped as the dollar index rose to 105.5 its highest level since early July.

Trump trades remain prevalent as traders anticipate that Donald Trump's policies on taxation and deregulation will favor businesses.

The probability of a 25 basis point cut in the Fed funds rate in December stands at nearly 69%, down from about 80% last week.

This week, key economic data releases, including consumer and producer inflation, retail sales, and industrial production, are in focus.

OI & Volume



Spread

SILVER MAR-DEC	2346.00
SILVERMINI FEB-NOV	2578.00

Commodity	Expiry	Close	R2	R1	PP	S 1	S2
SILVER	5-Dec-24	89182.00	92640.00	90910.00	89910.00	88180.00	87180.00
SILVER	5-Mar-25	91528.00	95005.00	93265.00	92260.00	90520.00	89515.00
SILVERMINI	29-Nov-24	89097.00	92450.00	90775.00	89800.00	88125.00	87150.00
SILVERMINI	28-Feb-25	91675.00	95085.00	93380.00	92415.00	90710.00	89745.00
Silver \$		30.68	32.08	31.39	30.90	30.21	29.72

Trading Levels

Disclaimer: http://bit.ly/2ziDavw





NEWS

12 Nov 2024

KEDIA ADVISORY

Gold dropped as the euro dropped to its lowest level in 6-1/2 months as investors worried about possible U.S. tariffs that would hurt the euro area's economy. Meanwhile the U.S. dollar index slightly overshot the highs seen right after the U.S. presidential election with markets still waiting for clarity about future U.S. policy. Widespread deportation of foreign-born workers from the United States probably would disrupt some businesses, but the impact on inflation and the broad economy would depend on the details, Minneapolis Federal Reserve President Neel Kashkari said.

India gold demand slows; buying ticks up in Japan, Singapore - Gold demand in India faltered as price volatility prompted buyers to delay purchases after strong festival sales, while Japan and Singapore saw some buying. Indian dealers charged a premium of up to \$3 an ounce over official domestic prices. Last week they were offering a \$1 premium to a discount of up to \$5. Top consumer China's central bank refrained from purchasing gold for its reserves for the sixth consecutive month in October, data showed. Chinese dealers offered discounts between \$15-\$17 versus last week's \$11-\$14 discounts. In Hong Kong, gold was sold between \$0.2 discount and \$1 premium. In Japan, bullion was sold at par to \$1 premium, while traders in Singapore sold it between a \$0.2 discount and a \$2.20 premium.

Gold ETF demand turns positive for year – to – date, says WGC - Global physically-backed gold exchange-traded funds (ETFs) saw inflows for the sixth straight month in October, with year-to-date flows turning positive for the first time this year, the World Gold Council (WGC) said. Demand was supported by North American and Asian flows, the WGC added. Gold-backed ETFs attracted \$4.3 billion of inflows in October to lift collective holdings to 3,244 tons, the WGC said. After three years of outflows, driven by high interest rates, the past six months have seen a marked reversal. Continued inflows and record gold prices lifted global assets under management to a month-end record of \$286 billion in October, the WGC said in a note. The WGC added that worldwide gold trading volumes edged higher, supported by over-the-counter (OTC) and ETF activities.

India's gold demand to hit four – year low amid price rally- India's gold demand in 2024 is likely to fall to its lowest in four years as a rally in prices to a record high is seen denting purchases during the peak festival season in the December quarter, the World Gold Council (WGC) said. Gold demand in the world's second-biggest consumer of the precious metal could stand between 700 and 750 metric tons in 2024, the lowest since 2020 and down from last year's 761 tons, Sachin Jain, CEO of WGC's Indian operations told. Indian gold consumption in the July-September quarter rose 18% to 248.3 tons, as investment demand jumped 41% and jewellery demand increased 10% in the quarter, the WGC said. India's physically backed gold exchange-traded funds (ETFs) have registered a sixth consecutive month of inflows in September and their holdings rose to 52.6 tons, up from 43.3 tons in January, WGC data showed.

Rising investor gold demand offsets lower jewellery buying in Q3 - Global gold demand excluding over-the-counter (OTC) trading was steady year-on-year at 1,176.5 metric tons in the third quarter as higher investment activity offset reduced jewellery consumption, the WGC said. "Resurgent professional flows combined with solid bar and coin investment will offset weaker consumer demand and slower central bank buying" for gold in 2024, the WGC, said in a quarterly report. Total demand for gold, including opaque OTC trading, rose 5% to 1,313 tons, a record for a third quarter, the WGC said. It estimates the OTC flows – investment from institutional, high-net-worth investors and family offices – at 136.5 tons in July-September, up 97%.Physically-backed gold exchange traded funds (ETFs) saw the first positive quarter since the first quarter of 2022 with inflows of 95 tons, while bar and coin investment fell 9%.

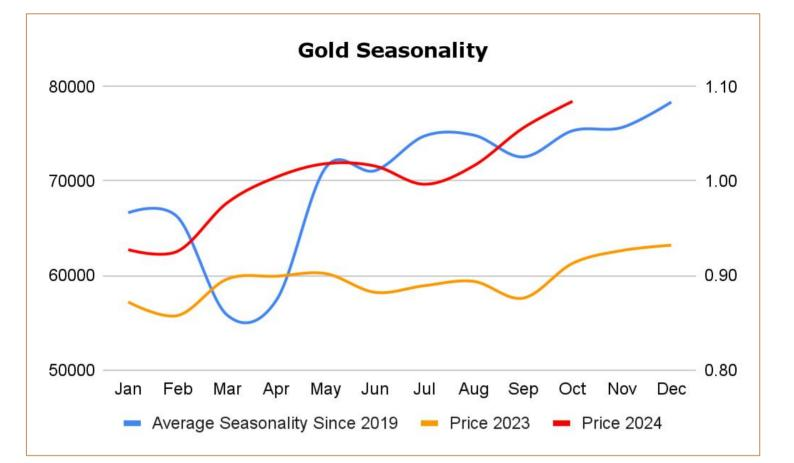


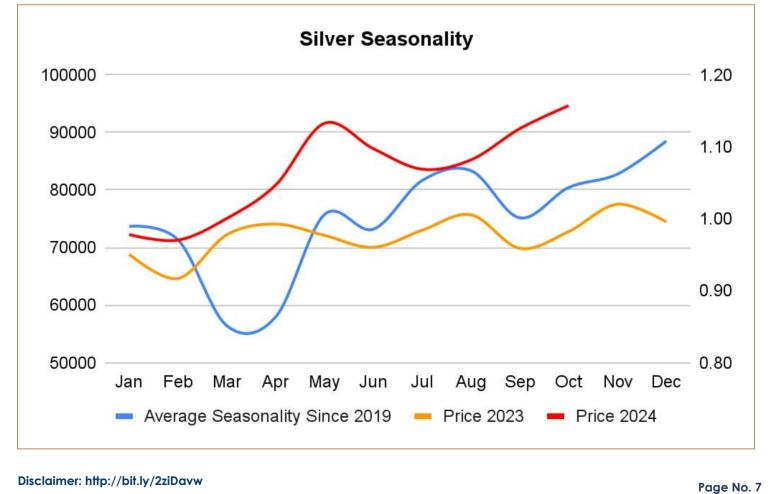




SEASONALITY

KEDIA ADVISORY





kediaadvisory.com

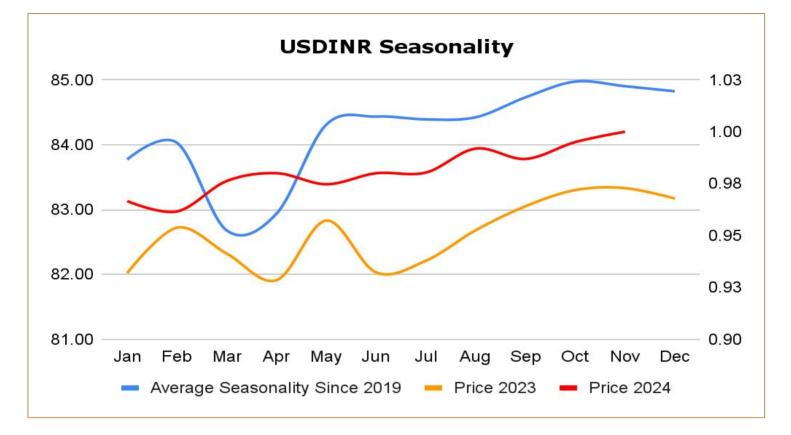
(intersteeling) @kediaadvisory

/kediaadvisory

USDINR Seasonality & Economical Data

KEDIA ADVISORY

8



Weekly Economic Data

Date	Curr.	Data	Date	Curr.	Data
Nov 12	EUR	German Final CPI m/m	Nov 14	USD	Core PPI m/m
Nov 12	EUR	German WPI m/m	Nov 14	USD	PPI m/m
Nov 12	EUR	German ZEW Economic Sentiment	Nov 14	USD	Unemployment Claims
Nov 12	EUR	ZEW Economic Sentiment	Nov 14	USD	Natural Gas Storage
Nov 12	USD	NFIB Small Business Index	Nov 14	USD	Crude Oil Inventories
Nov 12	USD	FOMC Member Waller Speaks	Nov 15	EUR	French Final CPI m/m
Nov 13	USD	Loan Officer Survey	Nov 15	EUR	Italian Trade Balance
Nov 13	USD	FOMC Member Harker Speaks	Nov 15	EUR	EU Economic Forecasts
Nov 13	USD	FOMC Member Barkin Speaks	Nov 15	USD	Core Retail Sales m/m
Nov 13	EUR	Industrial Production m/m	Nov 15	USD	Retail Sales m/m
Nov 13	USD	Core CPI m/m	Nov 15	USD	Empire State Manufacturing Index
Nov 13	USD	CPI m/m	Nov 15	USD	Import Prices m/m
Nov 13	USD	СРІ у/у	Nov 15	USD	Capacity Utilization Rate

Disclaimer: http://bit.ly/2ziDavw



in @kediaadvisory





Page No. 8



DISCLAIMER

This Report is prepared and distributed by Kedia Stocks & Commodities Research Pvt Ltd. Our SEBI REGISTRATION NUMBER - INH000006156. for information purposes only. The recommendations, if any, made herein are expressions of views and/or opinions and should not be deemed or construed to be neither advice for the purpose of purchase or sale through KSCRPL nor any solicitation or offering of any investment /trading opportunity. These information/opinions/ views are not meant to serve as a professional investment guide for the readers. No action is solicited based upon the information provided herein. Recipients of this Report should rely on information/data arising out of their own investigations. Readers are advised to seek independent professional advice and arrive at an informed trading/investment decision before executing any trades or making any investments. This Report has been prepared on the basis of publicly available information, internally developed data and other sources believed by KSCRPL to be reliable. KSCRPL or its directors, employees, affiliates or representatives do not assume any responsibility for or warrant the accuracy, completeness, adequacy and reliability of such information/opinions/ views. While due care has been taken to ensure that the disclosures and opinions given are fair and reasonable, none of the directors, employees, affiliates or representatives of KSCRPL shall be liable for any direct, indirect, special, incidental, consequential, punitive or exemplary damages, including lost profits arising in any way whatsoever from the information/opinions/views contained in this Report. The possession, circulation and/or distribution of this Report may be restricted or regulated in certain jurisdictions by appropriate laws. No action has been or will be taken by KSCRPL in any jurisdiction (other than India), where any action for such purpose (s) is required. Accordingly, this Report shall not be possessed, circulated and/ or distributed in any such country or jurisdiction unless such action is in compliance with all applicable laws and regulations of such country or jurisdiction. KSCRPL requires such a recipient to inform himself about and to observe any restrictions at his own expense, without any liability to KSCRPL. Any dispute arising out of this Report shall be subject to the exclusive jurisdiction of the Courts in India.

KEDIA ADVISORY

KEDIA STOCKS & COMMODITIES RESEARCH PVT LTD

Mumbai, India SEBI REGISTRATION NUMBER - INH000006156 For more details, please contact: +91 93234 06035 / 96195 51022 Email: info@kediaadvisory.com

Regd.Off.: 1, 2, 3 & 4, 1st Floor, Tulip Bldg, Flower Valley Complex, Khadakpada Circle, Kalyan-(W), Mumbai-421301